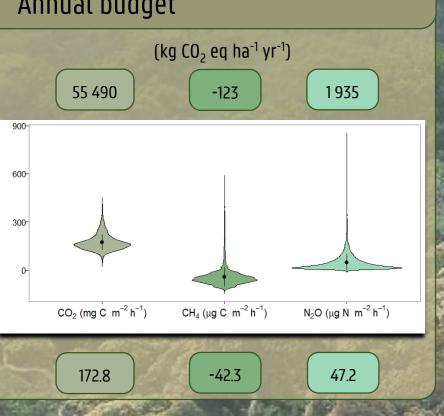




Continuous CO₂, N₂O and CH₄ soil fluxes from the footprint of the CongoFlux Eddy Covariance tower

Tropical rainforest soils are considered an import source of nitrous oxide (N_2O) and carbon dioxide (CO_2) and a sink for methane (CH_4). Although the Congo Basin is the second largest tropical rainforest, data of continuous in situ flux measurements are scarce. The CongoFlux eddy covariance tower is located in the Yangambi biosphere reserve, DRC, and labeled as an ICOS associated ecosystem station. In its footprint automated dynamic soil chambers have been installed since May 2022. The chambers have been continuously measuring CO_2 , N_2O and CH_4 soil fluxes, which resulted in high frequency data covering the 4 different seasons.

Set-up • 9 chambers, each with 2 collars • Licor 7810 (CH₄, CO₂) and Licor 7820 (N₂0) • temperature and moisture sensors (CS 650) at -5 cm and -15 cm • closure time of 15 minutes



Future work

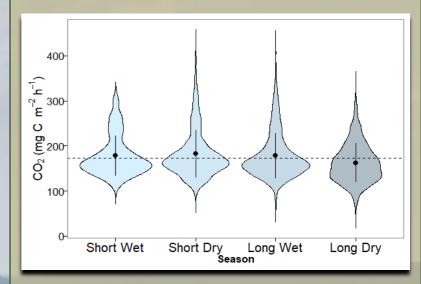
- Look into spatial variability with more chambers covering the footprint of the tower
- Upscaling of soil chamber data together with stem flux and leaf flux data

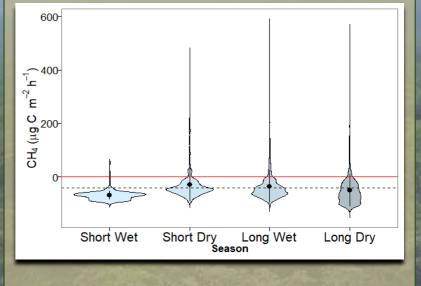
Dominant role of soil water content $\log(Flux) \sim SWC + Temp + (1|Chamber_{nr})$ Conditional $R^2 = 0.71$ CO_2 SWC change of 1% causes 1.96% change in Flux Temp change of 1°C causes 10.68% change in Flux $Flux \sim SWC + (1|Chamber_{nr}) + (1|Season)$ Conditional $R^2 = 0.65$ SWC change of 1% causes 1.9 $\,\mu g$ C $m^{-2}h^{-1}$ CH₄ change in Flux $log(Flux) \sim SWC + Temp + (1|Chamber_{nr}) + (1|Season)$ Conditional $R^2 = 0.70$ (without Temp: Conditional $R^2 = 0.68$) SWC change of 1% causes 8.4% change in Flux N_20 Temp change of 1°C causes 11.5% change in Flux 1.00 -0.50 Volume -0.25 mrt feb Date 1.0 SWC $m^{-2} h^{-1}$) CH4 (µg C jan **Date** 0.50 200. F N 100. SWC (volumetric) 0.00

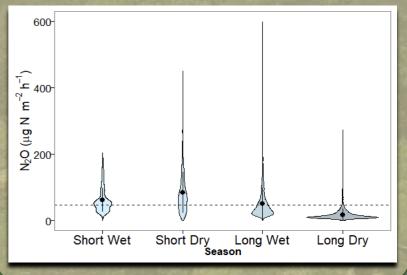
Seasonality

4 different seasons

- Long dry (Dec, Jan, Feb, Mar)
- Short wet (Apr, Mai) No full season yet
- Short dry (June, July)
- Long wet (Aug, Sept, Oct, Nov)







Contact



Roxanne Daelman

Roxanne.Daelman@Ugent.be

Universiteit Gent



¹Isotope Bioscience Laboratory–ISOFYS, Ghent University, Ghent, Belgium

² Department of Environmental Systems Science, ETH Zurich, Zurich, Switzerland

³ CAVElab, Computational and Applied Vegetation Ecology,
Department of Environment, Ghent University, Ghent, Belgium

⁴Centre of Excellence Plants and Ecosystems (PLECO), Department of Biology, University of Antwerp, Antwerp, Belgium

⁵ Institute of Meteorology and Climate Research, Atmospheric Environmental Research (IMK-IFU), Karlsruhe Institute of Technology, Garmisch-Partenkirchen, Germany